# Site Layout at Gulshan Botnia



- **Type A -** 2 Bed + 2 Toilet **Carpet Area** (As per RERA) 54.92 Sq. M / 591.17 Sq.Ft. **Balcony Area -** 14.40 Sq.M / 155.04 Sq.Ft. **Total Area -** 95.23 Sq. M / 1025 Sq.Ft.
- **Type B -** 2 Bed + 2 Toilet + Study **Carpet Area** (As per RERA) 63.95 Sq. M / 688.39 Sq.Ft. **Balcony Area -** 14.83 Sq.M / 159.66 Sq.Ft. **Total Area -** 107.77 Sq. M / 1160 Sq.Ft.
- Type C 3 Bed + 2 Toilet Carpet Area (As per RERA) 76.07 Sq. M / 818.82 Sq.Ft.
  Balcony Area 16.61 Sq.M / 178.79 Sq.Ft. Total Area 125.88 Sq. M / 1355 Sq.Ft.
- **Type D -** 3 Bed + 2 Toilet **Carpet Area** (As per RERA) 74.35 Sq. M / 800.27 Sq.Ft. **Balcony Area -** 19.81 Sq.M / 213.23 Sq.Ft. **Total Area -** 127.28 Sq. M / 1370 Sq.Ft.
- Type E 3 Bed + 2 Toilet (BIG) Carpet Area (As per RERA) 81.39 Sq. M / 876.11 Sq.Ft. Balcony Area 20.10 Sq.M / 216.35 Sq.Ft. Total Area -137.03 Sq. M / 1475 Sq.Ft.

1 Entry/exit Gate	Ε	2 ntrance Plaza	Resident Gate	tial	4 Tower Drop-Off
5 Swimming Pool	Po	6 ool Deck	7 Commer Apartment		8 Community Green
9 Open Air Theater (OAT)	10 Pathway Through Portals		11 Kids Play Pan		12 Badminton Court
		5 Parking	0	14 rganic Waste Composter	

<sup>1)</sup> If required, minor additions or alterations can be done in the project satisfying RERA act.

<sup>2)</sup> These are purely conceptual and constitute no legal offerings.

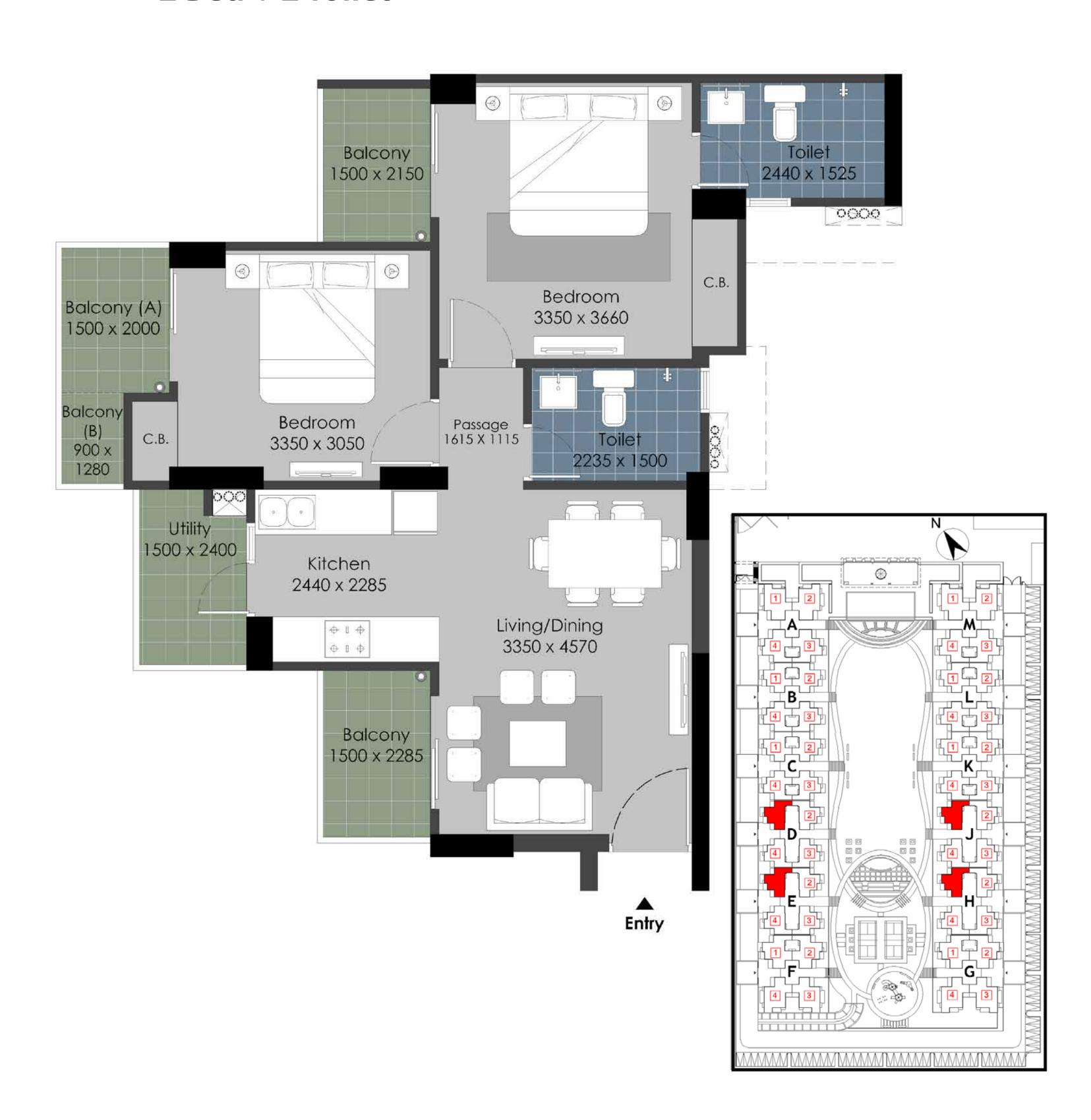
<sup>3)</sup> Conversion factor : 1 Sq m =10.764 Sq. Ft. 1000 mm=3.28 Ft.



	Sq. Mtr.	Sq. ft.
Carpet Area (as per RERA)	54.92	591.17
Balcony Area	14.40	155.04
Total Area	95.22	1025

FLAT NO:- 2 (Tower- D, E, H & J), Except H 012 & J 012

## 2 Bed + 2 Toilet



- 1) All rooms dimensions are in millimeters, 1 Sqm= 10.764Sq.Ft. | 1000 mm=3.28 Ft.
- 2) Any minor additions or alterations if required in the project shall be done keeping in mind the provision of RERA.
- 3) The given measurements are brick to brick dimensions where the thickness of finishes are not considered.
- 4) Loose furniture, woodwork & appliances are shown for better understanding of the layout and are not part of the standard offering.



	Sq. Mtr.	Sq. ft.
Carpet Area (as per RERA)	63.95	688.39
Balcony Area	14.83	159.66
Total Area	107.77	1160

FLAT NO:- 1 (Tower- B, C, K & L), Except B 011 & C 011

## 2 Bed + 2 Toilet + Study



- 1) All rooms dimensions are in millimeters, 1 Sqm= 10.764Sq.Ft. | 1000 mm=3.28 Ft.
- 2) Any minor additions or alterations if required in the project shall be done keeping in mind the provision of RERA.
- 3) The given measurements are brick to brick dimensions where the thickness of finishes are not considered.
- 4) Loose furniture, woodwork & appliances are shown for better understanding of the layout and are not part of the standard offering.



	Sq. Mtr.	Sq. ft.
Carpet Area (as per RERA)	76.07	818.82
Balcony Area	16.61	178.79
Total Area	125.88	1355

FLAT NO:- 1 (Tower- F & G), Except F 011

### 3Bed + 2 Toilet



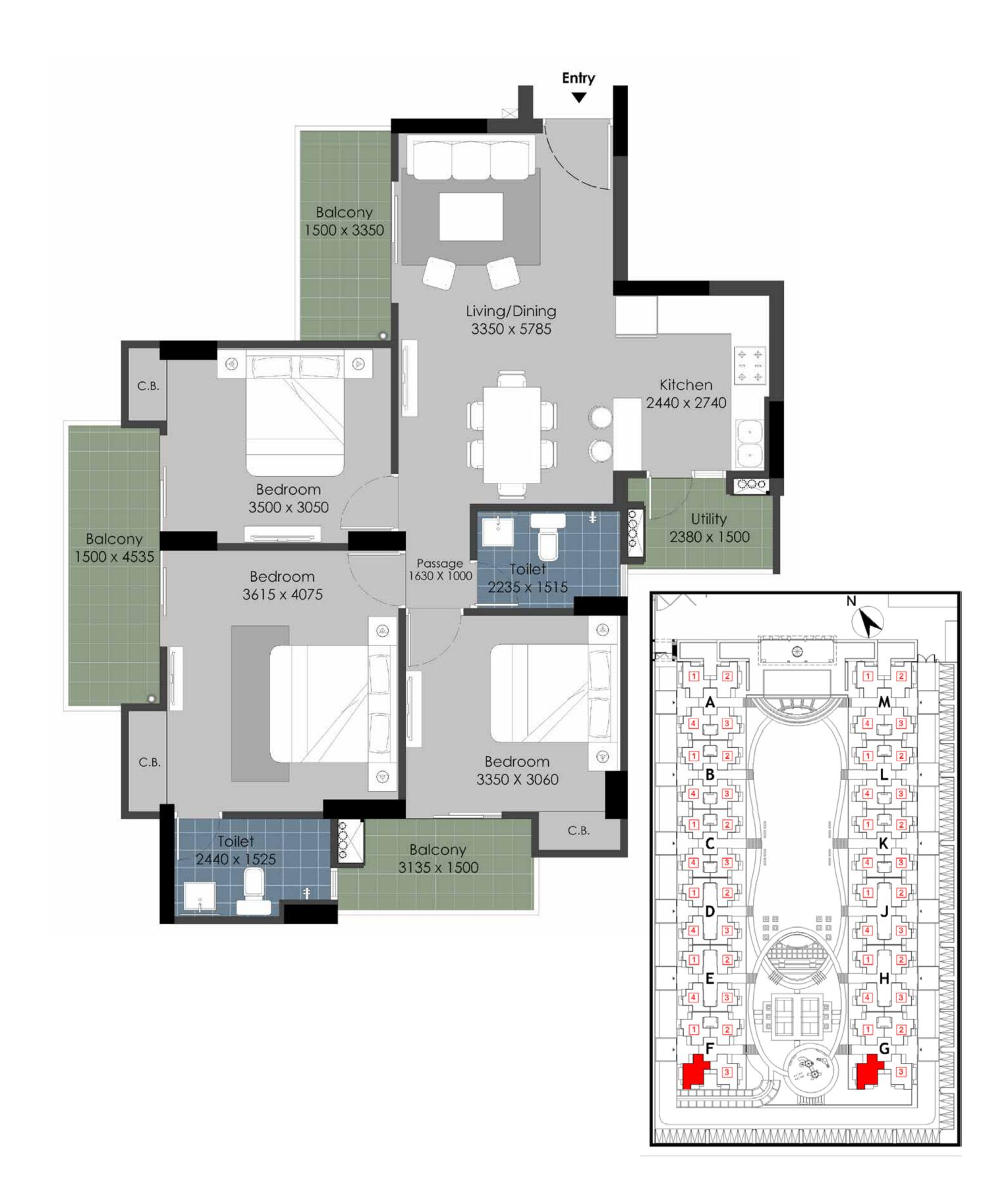
- 1) All rooms dimensions are in millimeters, 1 Sqm= 10.764Sq.Ft. | 1000 mm=3.28 Ft.
- 2) Any minor additions or alterations if required in the project shall be done keeping in mind the provision of RERA.
- 3) The given measurements are brick to brick dimensions where the thickness of finishes are not considered.
- 4) Loose furniture, woodwork & appliances are shown for better understanding of the layout and are not part of the standard offering.



	Sq. Mtr.	Sq. ft.
Carpet Area (as per RERA)	74.35	800.27
Balcony Area	19.81	213.23
Total Area	127.28	1370

FLAT NO:- 2 (Tower- F & G), Except F 014

### 3 Bed + 2 Toilet



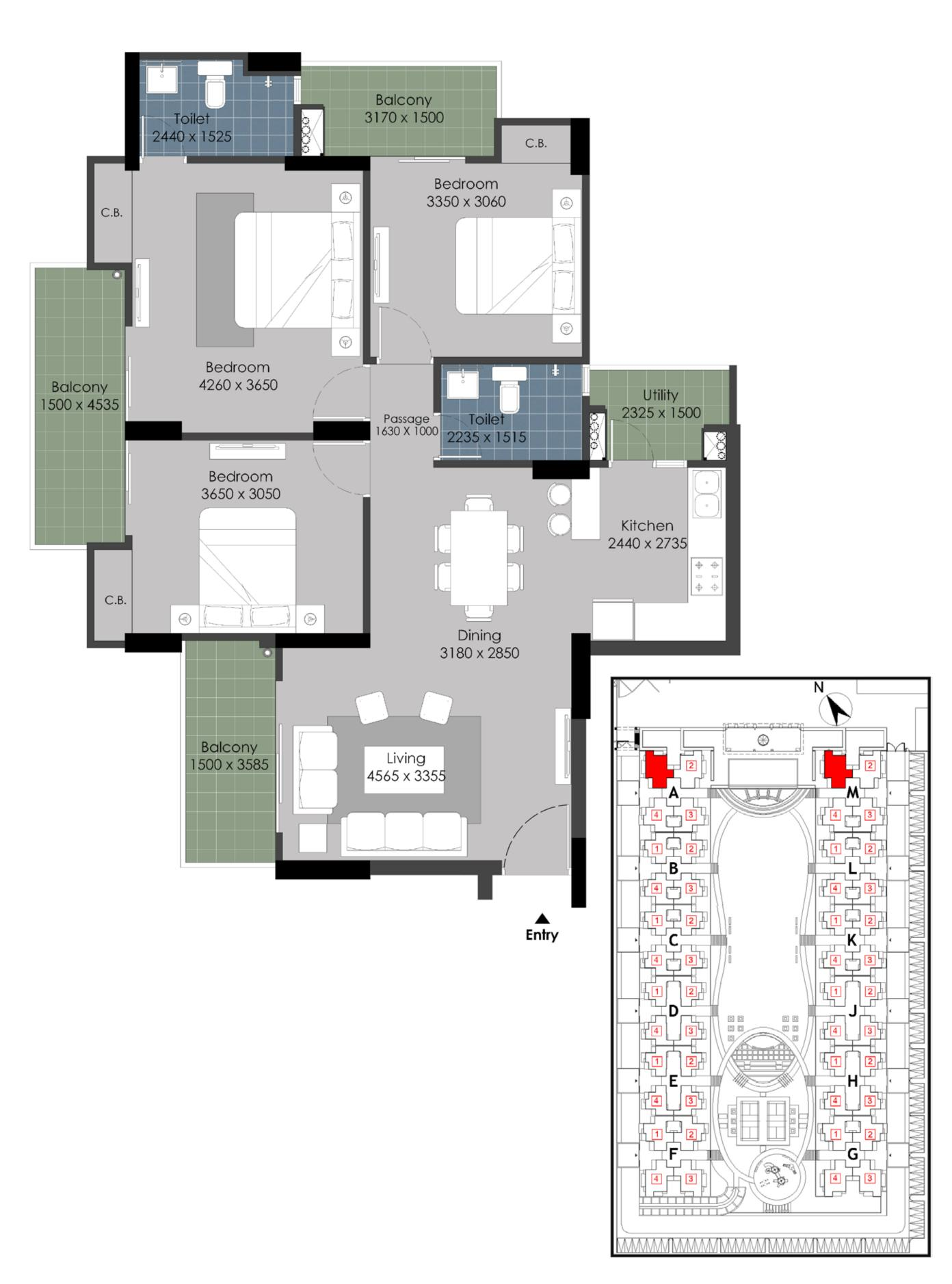
- 1) All rooms dimensions are in millimeters, 1 Sqm= 10.764Sq.Ft. | 1000 mm=3.28 Ft.
- 2) Any minor additions or alterations if required in the project shall be done keeping in mind the provision of RERA.
- 3) The given measurements are brick to brick dimensions where the thickness of finishes are not considered.
- 4) Loose furniture, woodwork & appliances are shown for better understanding of the layout and are not part of the standard offering.



	Sq. Mtr.	Sq. ft.
Carpet Area (as per RERA)	81.39	876.11
Balcony Area	20.10	216.35
Total Area	137.03	1475

FLAT NO:- 1 (Tower- A & M), Except A 011, M 011 & M 021

# 3 Bed + 2 Toilet (Big)



- 1) All rooms dimensions are in millimeters, 1 Sqm= 10.764Sq.Ft. | 1000 mm=3.28 Ft.
- 2) Any minor additions or alterations if required in the project shall be done keeping in mind the provision of RERA.
- 3) The given measurements are brick to brick dimensions where the thickness of finishes are not considered.
- 4) Loose furniture, woodwork & appliances are shown for better understanding of the layout and are not part of the standard offering.