



3 Bed + 2 Toilets

	Sq. Mtr.	Sq. ft.
Carpet Area (as per RERA)	73.30	788.99
Super Area	124.49	1340

FLAT NO:-1 (Tower B & D)

- 1) All rooms dimensions are in millimeters, 1 Sqm.= 10.764Sq.Ft. | 1000 mm=3.28 Ft.
- 2) Any minor additions or alterations if required in the project shall be done keeping in mind the provision of RERA.
- 3) The given measurements are brick to brick dimensions where the thickness of finishes are not considered.
- 4) Loose furniture, woodwork & appliances are shown for better understanding of the layout and are not part of the standard offering.






KEY PLAN

FLAT NO:- 2 (Tower B & D)

- 1) All rooms dimensions are in millimeters, 1 Sqm.= 10.764Sq.Ft. | 1000 mm=3.28 Ft.
- 2) Any minor additions or alterations if required in the project shall be done keeping in mind the provision of RERA.
- 3) The given measurements are brick to brick dimensions where the thickness of finishes are not considered.
- 4) Loose furniture, woodwork & appliances are shown for better understanding of the layout and are not part of the standard offering.



- 2) Any minor additions or alterations if required in the project shall be done keeping in mind the provision of RERA.
- 3) The given measurements are brick to brick dimensions where the thickness of finishes are not considered.
- 4) Loose furniture, woodwork & appliances are shown for better understanding of the layout and are not part of the standard offering.

<sup>1)</sup> All rooms dimensions are in millimeters, 1 Sqm.= 10.764Sq.Ft. | 1000 mm=3.28 Ft.



3 Bed + 2 Toilets

	Sq. Mtr.	Sq. ft.
Carpet Area (as per RERA)	73.30	788.99
Super Area	124.49	1340


FLAT NO:- 3 (Tower C)

- 1) All rooms dimensions are in millimeters, 1 Sqm.= 10.764Sq.Ft. | 1000 mm=3.28 Ft.
- 2) Any minor additions or alterations if required in the project shall be done keeping in mind the provision of RERA.
- 3) The given measurements are brick to brick dimensions where the thickness of finishes are not considered.
- 4) Loose furniture, woodwork & appliances are shown for better understanding of the layout and are not part of the standard offering.





KEY PLAN



FLAT NO:-1 (Tower F & G)

- 1) All rooms dimensions are in millimeters, 1 Sqm.= 10.764Sq.Ft. | 1000 mm=3.28 Ft.
- 2) Any minor additions or alterations if required in the project shall be done keeping in mind the provision of RERA.
- 3) The given measurements are brick to brick dimensions where the thickness of finishes are not considered.
- 4) Loose furniture, woodwork & appliances are shown for better understanding of the layout and are not part of the standard offering.



3 Bed + 2 Toilets

	Sq. Mtr.	Sq. ft.
Carpet Area (as per RERA)	73.30	788.99
Super Area	124.49	1340

FLAT NO:- 2 (Tower F & G)

Disclaimer:

- 1) All rooms dimensions are in millimeters, 1 Sqm.= 10.764Sq.Ft. | 1000 mm=3.28 Ft.
- 2) Any minor additions or alterations if required in the project shall be done keeping in mind the provision of RERA.
- 3) The given measurements are brick to brick dimensions where the thickness of finishes are not considered.





3 Bed + 2 Toilets

	Sq. Mtr.	Sq. ft.
Carpet Area (as per RERA)	73.30	788.99
Super Area	124.49	1340

FLAT NO:- 3 (Tower O & P)

- 1) All rooms dimensions are in millimeters, 1 Sqm.= 10.764Sq.Ft. | 1000 mm=3.28 Ft.
- Any minor additions or alterations if required in the project shall be done keeping in mind the provision of RERA.
- 3) The given measurements are brick to brick dimensions where the thickness of finishes are not considered.
- 4) Loose furniture, woodwork & appliances are shown for better understanding of the layout and are not part of the standard offering.







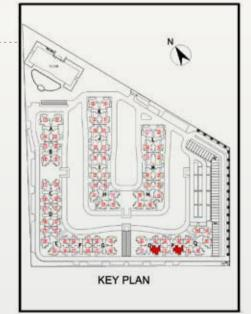
3 Bed + 2 Toilets

	Sq. Mtr.	Sq. ft.
Carpet Area (as per RERA)	73.30	788.99
Super Area	124.49	1340

FLAT NO:- 4 (Tower O & P)

Disclaimer:

- 1) All rooms dimensions are in millimeters, 1 Sqm.= 10.764Sq.Ft. | 1000 mm=3.28 Ft.
- 2) Any minor additions or alterations if required in the project shall be done keeping in mind the provision of RERA.
- 3) The given measurements are brick to brick dimensions where the thickness of finishes are not considered.





3 Bed + 2 Toilets

	Sq. Mtr.	Sq. ft.
Carpet Area (as per RERA)	73.18	787.75
Super Area	124.49	1340

FLAT NO:- 3 (Tower D, Except- D 003)

Disclaimer:

1) All rooms dimensions are in millimeters, 1 Sqm.= 10.764Sq.Ft. | 1000 mm=3.28 Ft.

2) Any minor additions or alterations if required in the project shall be done keeping in mind the provision of RERA.

3) The given measurements are brick to brick dimensions where the thickness of finishes are not considered.





3 Bed + 2 Toilets

	Sq. Mtr.	Sq. ft.
Carpet Area (as per RER		787.75
Super Area	124.49	1340

FLAT NO:- 4 (Tower D, Except- D 004)

Disclaimer:

1) All rooms dimensions are in millimeters, 1 Sqm.= 10.764Sq.Ft. | 1000 mm=3.28 Ft.

2) Any minor additions or alterations if required in the project shall be done keeping in mind the provision of RERA.

3) The given measurements are brick to brick dimensions where the thickness of finishes are not considered.





3 Bed + 2 Toilets

	Sq. Mtr.	Sq. ft.
Carpet Area (as per RERA)	73.18	787.75
Super Area	124.49	1340

FLAT NO:- 3 (Tower F, Except- F 003)

Disclaimer:

- 1) All rooms dimensions are in millimeters, 1 Sqm.= 10.764Sq.Ft. | 1000 mm=3.28 Ft.
- 2) Any minor additions or alterations if required in the project shall be done keeping in mind the provision of RERA.
- 3) The given measurements are brick to brick dimensions where the thickness of finishes are not considered.







3 Bed + 2 Toilets

	Sq. Mtr.	Sq. ft.
Carpet Area (as per RERA)	73.18	787.75
Super Area	124.49	1340

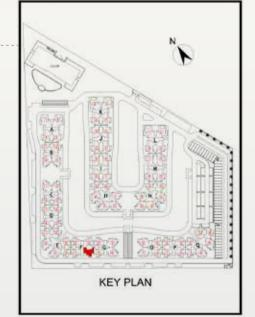
FLAT NO:- 4 (Tower F, Except- F 004)

Disclaimer:

1) All rooms dimensions are in millimeters, 1 Sqm.= 10.764Sq.Ft. | 1000 mm=3.28 Ft.

Any minor additions or alterations if required in the project shall be done keeping in mind the provision of RERA.

3) The given measurements are brick to brick dimensions where the thickness of finishes are not considered.







3 Bed + 2 Toilets

	Sq. Mtr.	Sq. ft.
Carpet Area (as per RERA)	73.18	787.75
Super Area	124.49	1340

FLAT NO:-1 (Tower P, Except- P 001)

Disclaimer:

- 1) All rooms dimensions are in millimeters, 1 Sqm.= 10.764Sq.Ft. | 1000 mm=3.28 Ft.
- 2) Any minor additions or alterations if required in the project shall be done keeping in mind the provision of RERA.
- 3) The given measurements are brick to brick dimensions where the thickness of finishes are not considered.





3 Bed + 2 Toilets

	Sq. Mtr.	Sq. ft.
Carpet Area (as per RERA)	73.18	787.75
Super Area	124.49	1340

FLAT NO:- 2 (Tower P, Except- P 002)

Disclaimer:

- 1) All rooms dimensions are in millimeters, 1 Sqm.= 10.764Sq.Ft. | 1000 mm=3.28 Ft.
- 2) Any minor additions or alterations if required in the project shall be done keeping in mind the provision of RERA.
- 3) The given measurements are brick to brick dimensions where the thickness of finishes are not considered.





3 Bed + 2 Toilets

	Sq. Mtr.	Sq. ft.
Carpet Area (as per RERA)	74.78	804.93
Super Area	125.98	1356

FLAT NO:- 3 (Tower E)

- 1) All rooms dimensions are in millimeters, 1 Sqm.= 10.764Sq.Ft. | 1000 mm=3.28 Ft.
- 2) Any minor additions or alterations if required in the project shall be done keeping in mind the provision of RERA.
- 3) The given measurements are brick to brick dimensions where the thickness of finishes are not considered.
- 4) Loose furniture, woodwork & appliances are shown for better understanding of the layout and are not part of the standard offering.





3 Bed + 2 Toilets

	Sq. Mtr.	Sq. ft.
Carpet Area (as per RERA)	74.78	804.93
Super Area	125.98	1356

FLAT NO:- 4 (Tower E)

Disclaimer:

- 1) All rooms dimensions are in millimeters, 1 Sqm.= 10.764Sq.Ft. | 1000 mm=3.28 Ft.
- Any minor additions or alterations if required in the project shall be done keeping in mind the provision of RERA.
- 3) The given measurements are brick to brick dimensions where the thickness of finishes are not considered.





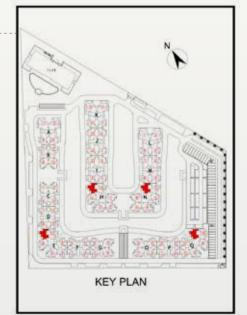
3 Bed + 2 Toilets

	Sq. Mtr.	Sq. ft.
Carpet Area (as per RERA)	74.78	804.93
Super Area	125.98	1356

FLAT NO:- 1 (Tower E & N), FLAT NO:- 5 (Tower H) FLAT NO:- 3 (Tower Q)

#### Disclaimer:

- 1) All rooms dimensions are in millimeters, 1 Sqm.= 10.764Sq.Ft. | 1000 mm=3.28 Ft.
- 2) Any minor additions or alterations if required in the project shall be done keeping in mind the provision of RERA.
- 3) The given measurements are brick to brick dimensions where the thickness of finishes are not considered.





3 Bed + 2 Toilets

	Sq. Mtr.	Sq. ft.
Carpet Area (as per RERA)	74.78	804.93
Super Area	125.98	1356

FLAT NO:- 2 (Tower E & N), FLAT NO:- 6 (Tower H) FLAT NO:- 4 (Tower Q, Except- Q 004)

#### Disclaimer:

1) All rooms dimensions are in millimeters, 1 Sqm.= 10.764Sq.Ft. | 1000 mm=3.28 Ft.

2) Any minor additions or alterations if required in the project shall be done keeping in mind the provision of RERA.

3) The given measurements are brick to brick dimensions where the thickness of finishes are not considered.





3 Bed + 2 Toilets

·	Sq. Mtr.	Sq. ft.
Carpet Area (as per RERA)	74.78	804.93
Super Area	125.98	1356

FLAT NO:-1 (Tower Q)

- 1) All rooms dimensions are in millimeters, 1 Sqm.= 10.764Sq.Ft. | 1000 mm=3.28 Ft.
- 2) Any minor additions or alterations if required in the project shall be done keeping in mind the provision of RERA.
- 3) The given measurements are brick to brick dimensions where the thickness of finishes are not considered.
- 4) Loose furniture, woodwork & appliances are shown for better understanding of the layout and are not part of the standard offering.
- N

   N

   N

   N

   N

   N

   N

   N

   N

   N

   N

   N

   N

   N

   N

   N

   N

   N

   N

   N

   N

   N

   N

   N

   N

   N

   N

   N

   N

   N

   N

   N

   N

   N

   N

   N

   N

   N

   N

   N

   N

   N

   N

   N

   N

   N

   N

   N

   N

   N

   N

   N

   N

   N

   N

   N

   <td



3 Bed + 2 Toilets

	Sq. Mtr.	Sq. ft.
Carpet Area (as per RERA)	74.78	804.93
Super Area	125.98	1356

FLAT NO:- 2 (Tower Q)

- 1) All rooms dimensions are in millimeters, 1 Sqm.= 10.764Sq.Ft. | 1000 mm=3.28 Ft.
- 2) Any minor additions or alterations if required in the project shall be done keeping in mind the provision of RERA.
- 3) The given measurements are brick to brick dimensions where the thickness of finishes are not considered.
- 4) Loose furniture, woodwork & appliances are shown for better understanding of the layout and are not part of the standard offering.





3 Bed + 2 Toilets + Puja

o Gulshan

	Sq. Mtr.	Sq. ft.
Carpet Area (as per RERA)	85.16	916.66
Super Area	138.89	1495

FLAT NO:- 4 (Tower B & H), FLAT NO:- 6 (Tower E) Except- B 004)

Disclaimer:

- 1) All rooms dimensions are in millimeters, 1 Sqm.= 10.764Sq.Ft. | 1000 mm=3.28 Ft.
- 2) Any minor additions or alterations if required in the project shall be done keeping in mind the provision of RERA.
- 3) The given measurements are brick to brick dimensions where the thickness of finishes are not considered.





3 Bed + 2 Toilets + Puja

	Sq. Mtr.	Sq. ft.
Carpet Area (as per RERA)	85.16	916.66
Super Area	138.89	1495

FLAT NO:- 3 (Tower B & N), FLAT NO:- 5 (Tower Q) Except- B 003 & Except- Q 005

#### Disclaimer:

1) All rooms dimensions are in millimeters, 1 Sqm.= 10.764Sq.Ft. | 1000 mm=3.28 Ft.

- 2) Any minor additions or alterations if required in the project shall be done keeping in mind the provision of RERA.
- 3) The given measurements are brick to brick dimensions where the thickness of finishes are not considered.





#### 3 Bed + 2 Toilets + Puja

	Sq. Mtr.	Sq. ft.
Carpet Area (as per RERA)	85.16	916.66
Super Area	138.89	1495

FLAT NO:- 1 (Tower C, Except- C 001)

Disclaimer:

1) All rooms dimensions are in millimeters, 1 Sqm.= 10.764Sq.Ft. | 1000 mm=3.28 Ft.

2) Any minor additions or alterations if required in the project shall be done keeping in mind the provision of RERA.

3) The given measurements are brick to brick dimensions where the thickness of finishes are not considered.

4) Loose furniture, woodwork & appliances are shown for better understanding of the layout and are not part of the standard offering.

 N

 N

 N

 N

 N

 N

 N

 N

 N

 N

 N

 N

 N

 N

 N

 N

 N

 N

 N

 N

 N

 N

 N

 N

 N

 N

 N

 N

 N

 N

 N

 N

 N

 N

 N

 N

 N

 N

 N

 N

 N

 N

 N

 N

 N

 N

 N

 N

 N

 N

 N

 N

 N

 N



3 Bed + 2 Toilets + Puja

	Sq. Mtr.	Sq. ft.
Carpet Area (as per RERA)	85.16	916.66
Super Area	138.89	1495

FLAT NO:- 2 (Tower C, Except- C 002)

Disclaimer:

1) All rooms dimensions are in millimeters, 1 Sqm.= 10.764Sq.Ft. | 1000 mm=3.28 Ft.

2) Any minor additions or alterations if required in the project shall be done keeping in mind the provision of RERA.

3) The given measurements are brick to brick dimensions where the thickness of finishes are not considered.





3 Bed + 2 Toilets + Puja

	Sq. Mtr.	Sq. ft.
Carpet Area (as per RERA)	85.16	916.66
Super Area	138.89	1495

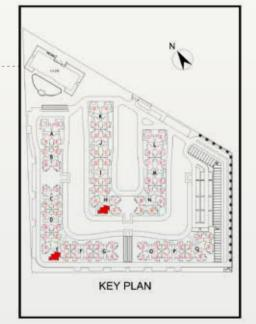
FLAT NO:- 5 (Tower E), FLAT NO:- 3 (Tower H)

Disclaimer:

1) All rooms dimensions are in millimeters, 1 Sqm.= 10.764Sq.Ft. | 1000 mm=3.28 Ft.

2) Any minor additions or alterations if required in the project shall be done keeping in mind the provision of RERA.

3) The given measurements are brick to brick dimensions where the thickness of finishes are not considered.





3 Bed + 2 Toilets + Puja

	Sq. Mtr.	Sq. ft.
Carpet Area (as per RERA)	85.16	916.66
Super Area	138.89	1495

FLAT NO:- 3 (Tower G), FLAT NO:- 1 (Tower H) Except- G 003

Disclaimer:

- 1) All rooms dimensions are in millimeters, 1 Sqm.= 10.764Sq.Ft. | 1000 mm=3.28 Ft.
- 2) Any minor additions or alterations if required in the project shall be done keeping in mind the provision of RERA.
- 3) The given measurements are brick to brick dimensions where the thickness of finishes are not considered.





3 Bed + 2 Toilets + Puja

	Sq. Mtr.	Sq. ft.
Carpet Area (as per RERA)	85.16	916.66
Super Area	138.89	1495

FLAT NO:- 4 (Tower G), FLAT NO:- 2 (Tower H) Except- G 004

Disclaimer:

- 1) All rooms dimensions are in millimeters, 1 Sqm.= 10.764Sq.Ft. | 1000 mm=3.28 Ft.
- 2) Any minor additions or alterations if required in the project shall be done keeping in mind the provision of RERA.
- 3) The given measurements are brick to brick dimensions where the thickness of finishes are not considered.





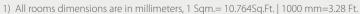


3 Bed + 2 Toilets + Puja

	Sq. Mtr.	Sq. ft.
Carpet Area (as per RERA)	85.16	916.66
Super Area	138.89	1495

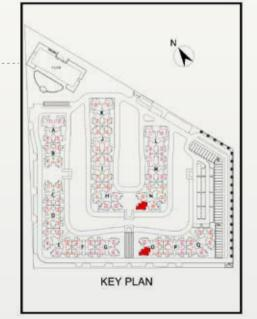
FLAT NO:- 1 (Tower O), FLAT NO:- 5 (Tower N) Except- O 001

Disclaimer:



2) Any minor additions or alterations if required in the project shall be done keeping in mind the provision of RERA.

3) The given measurements are brick to brick dimensions where the thickness of finishes are not considered.







3 Bed + 2 Toilets + Puja

	Sq. Mtr.	Sq. ft.
Carpet Area (as per RERA)	85.16	916.66
Super Area	138.89	1495

FLAT NO:- 2 (Tower O), FLAT NO:- 6 (Tower N) Except- O 002

Disclaimer:

- 1) All rooms dimensions are in millimeters, 1 Sqm.= 10.764Sq.Ft. | 1000 mm=3.28 Ft.
- 2) Any minor additions or alterations if required in the project shall be done keeping in mind the provision of RERA.
- 3) The given measurements are brick to brick dimensions where the thickness of finishes are not considered.







3 Bed + 2 Toilets + Puja

	Sq. Mtr.	Sq. ft.
Carpet Area (as per RERA)	85.16	916.66
Super Area	138.89	1495

FLAT NO:- 6 (Tower Q), FLAT NO:- 4 (Tower N)

Disclaimer:

1) All rooms dimensions are in millimeters, 1 Sqm.= 10.764Sq.Ft. | 1000 mm=3.28 Ft.

2) Any minor additions or alterations if required in the project shall be done keeping in mind the provision of RERA.

The given measurements are brick to brick dimensions where the thickness of finishes are not considered.







3 Bed + 3 Toilets + Study

	Sq. Mtr.	Sq. ft.
Carpet Area (as per RERA)	93.24	1003.61
Super Area	157.47	1695

FLAT NO:- 3 (Tower A, L & M), FLAT NO:- 1 (Tower K & I)

Disclaimer:

1) All rooms dimensions are in millimeters, 1 Sqm.= 10.764Sq.Ft. | 1000 mm=3.28 Ft.

2) Any minor additions or alterations if required in the project shall be done keeping in mind the provision of RERA.

3) The given measurements are brick to brick dimensions where the thickness of finishes are not considered.





3 Bed + 3 Toilets + Study

	Sq. Mtr.	Sq. ft.
Carpet Area (as per RERA)	93.24	1003.61
Super Area	157.47	1695

FLAT NO:- 4 (Tower A, L & M), FLAT NO:- 2 (Tower K & I)

Disclaimer:

1) All rooms dimensions are in millimeters, 1 Sqm.= 10.764Sq.Ft. | 1000 mm=3.28 Ft.

2) Any minor additions or alterations if required in the project shall be done keeping in mind the provision of RERA.

3) The given measurements are brick to brick dimensions where the thickness of finishes are not considered.





3 Bed + 3 Toilets + Study

	Sq. Mtr.	Sq. ft.
Carpet Area (as per RERA)	93.24	1003.61
Super Area	157.47	1695

FLAT NO:- 3 (Tower J)

- 1) All rooms dimensions are in millimeters, 1 Sqm.= 10.764Sq.Ft. | 1000 mm=3.28 Ft.
- Any minor additions or alterations if required in the project shall be done keeping in mind the provision of RERA.
- The given measurements are brick to brick dimensions where the thickness of finishes are not considered.
- 4) Loose furniture, woodwork & appliances are shown for better understanding of the layout and are not part of the standard offering.





3 Bed + 3 Toilets + Study

	Sq. Mtr.	Sq. ft.
Carpet Area (as per RERA)	93.24	1003.61
Super Area	157.47	1695

FLAT NO:- 4 (Tower J)

Disclaimer:

1) All rooms dimensions are in millimeters, 1 Sqm.= 10.764Sq.Ft. | 1000 mm=3.28 Ft.

2) Any minor additions or alterations if required in the project shall be done keeping in mind the provision of RERA.

3) The given measurements are brick to brick dimensions where the thickness of finishes are not considered.





3 Bed + 3 Toilets + Study

_		Sq. Mtr.	Sq. ft.
	Carpet Area (as per RERA)	92.62	996.94
	Super Area	157.47	1695

FLAT NO:- 3 (Tower I), FLAT NO:- 1 (Tower M) Except- I 003 & M 001

Disclaimer:

1) All rooms dimensions are in millimeters, 1 Sqm.= 10.764Sq.Ft. | 1000 mm=3.28 Ft.

2) Any minor additions or alterations if required in the project shall be done keeping in mind the provision of RERA.

3) The given measurements are brick to brick dimensions where the thickness of finishes are not considered.





3 Bed + 3 Toilets + Study

	Sq. Mtr.	Sq. ft.
Carpet Area (as per RERA)	92.62	996.94
Super Area	157.47	1695

FLAT NO:- 4 (Tower I), FLAT NO:- 2 (Tower M) Except- I 004 & M 002

Disclaimer:

1) All rooms dimensions are in millimeters, 1 Sqm.= 10.764Sq.Ft. | 1000 mm=3.28 Ft.

2) Any minor additions or alterations if required in the project shall be done keeping in mind the provision of RERA.

3) The given measurements are brick to brick dimensions where the thickness of finishes are not considered.





## Туре С1 (Тур.)

3 Bed + 3 Toilets + Study

	Sq. Mtr.	Sq. ft.
Carpet Area (as per RERA)	92.62	996.94
Super Area	157.47	1695

FLAT NO:- 1 (Tower J), Except- J 001

Disclaimer:

1) All rooms dimensions are in millimeters, 1 Sqm.= 10.764Sq.Ft. | 1000 mm=3.28 Ft.

2) Any minor additions or alterations if required in the project shall be done keeping in mind the provision of RERA.

3) The given measurements are brick to brick dimensions where the thickness of finishes are not considered.





3 Bed + 3 Toilets + Study

	Sq. Mtr.	Sq. ft.
Carpet Area (as per RERA)	92.62	996.94
Super Area	157.47	1695

FLAT NO:- 2 (Tower J), Except- J 002

Disclaimer:

1) All rooms dimensions are in millimeters, 1 Sqm.= 10.764Sq.Ft. | 1000 mm=3.28 Ft.

2) Any minor additions or alterations if required in the project shall be done keeping in mind the provision of RERA.

3) The given measurements are brick to brick dimensions where the thickness of finishes are not considered.





#### ENTRY

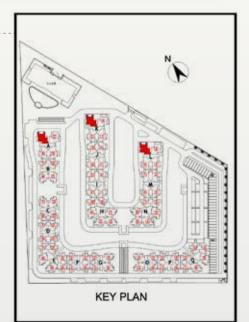
#### Type D

3 Bed + 4 Toilets + Study

	Sq. Mtr.	Sq. ft.
Carpet Area (as per RERA)	103.63	1115.47
Super Area	185.34	1995

FLAT NO:- 1 (Tower A & L), FLAT NO:- 3 (Tower K) Except- A 001, L 001 & K 003

- 1) All rooms dimensions are in millimeters, 1 Sqm.= 10.764Sq.Ft. | 1000 mm=3.28 Ft.
- 2) Any minor additions or alterations if required in the project shall be done keeping in mind the provision of RERA.
- 3) The given measurements are brick to brick dimensions where the thickness of finishes are not considered.
- 4) Loose furniture, woodwork & appliances are shown for better understanding of the layout and are not part of the standard offering.





#### Type D

3 Bed + 4 Toilets + Study

	Sq. Mtr.	Sq. ft.
Carpet Area (as per RERA)	103.63	1115.47
Super Area	185.34	1995

FLAT NO:- 2 (Tower A & L), FLAT NO:- 4 (Tower K) Except- A 002, L 002 & K 004

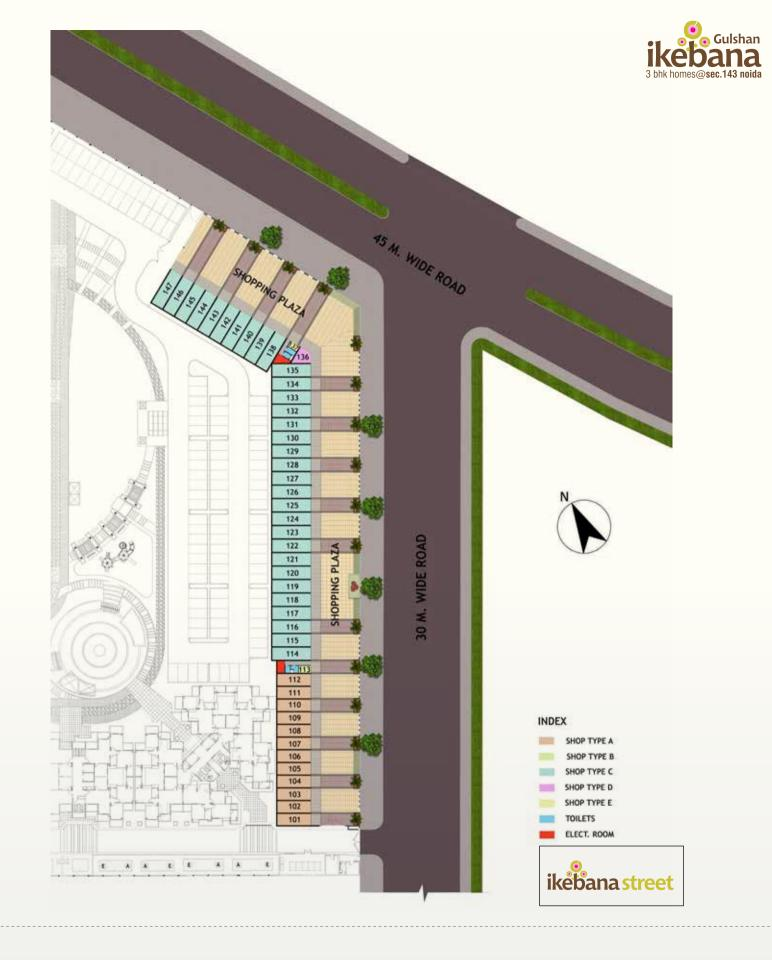
#### Disclaimer:

1) All rooms dimensions are in millimeters, 1 Sqm.= 10.764Sq.Ft. | 1000 mm=3.28 Ft.

2) Any minor additions or alterations if required in the project shall be done keeping in mind the provision of RERA.

3) The given measurements are brick to brick dimensions where the thickness of finishes are not considered.



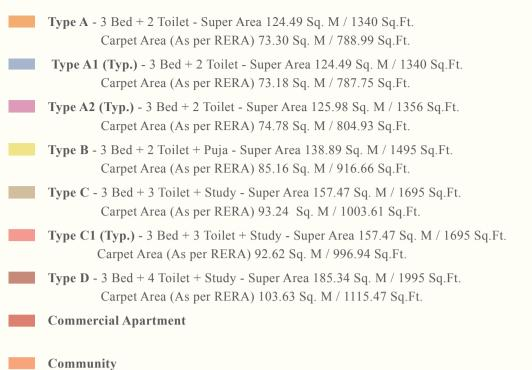


# Location Plan





Key Plan



#### Residential

Entry/Exit Gate Jogging Track Central Water Feature **Basement Ventilation Cutouts** Fragrance Garden Yoga/Meditation Decks Seasonal Gardens Sitting Around Sculpture/Elders Zone Bamboo Garden Palm Court Pathway Under Pergolas Central Green Kids Play Area Skating Rink Tot Lots Open Air Amphitheater **Open Parking** 



## Site Layout and Legend:

Disclaimer:

1) If Required, Minor additions or alterations can be done in the project satisfying RERA act.

2) These are purely conceptual and constitute no legal offerings.

3) Conversion Factor : 1 Sq m =10.764 Sq. Ft. | 1000 mm=3.28 Ft.